

Normally within 30 days of the beginning of each appraisal cycle, supervisors and employees should discuss performance goals for the upcoming cycle. Supervisors must allow employees the opportunity to provide input into their performance elements and standards. While employees have the opportunity to provide input into their performance plans, supervisors must develop and approve the performance elements and standards.

Supervisors must communicate each approved performance plan and how the performance expectations link to any organization goals with their employees. This also provides an opportunity for the supervisor and employee to achieve a common understanding of the performance required for mission success.




From the MyBiz+ home page, select Performance Management and Appraisal link under Manage Functions in Key Services.

	М	yPerf	orma	ance	e Ma	ain P	age	
MyPer	formance							
NyPerformance Main Page Pro	wide General Feendback	My Insertal	-					eller Logod Hop Gagnesics
Employee					Dette			
			МуР	erformance Mai	Page			Medital
To create a frediminancia Plan. - Select Operand Plan Type: - Select Approach Plan Type: - Select the Cold Select - Select the Cold Selection - Select the Cold Selection - Selection Cold Selection - Selectio	information sphilter and swee year Per The Completio Adher - Select and - Select and the citizense, while? (the '	Need Help?" Ins.	to groups after .	the Gata of a plan. The can at	amerik fin tarrpleted piere l	ny wenthrug the Story Compiled Here	Ageneratif with recent at the better Oracle New Plan - Choice a New Plan	ed reapp.
Employee Name two results found.	Curvest Daner	Rating Official Name	Appraisal Vear	Appraisal ID	Plan Approval Date	Type Pla	n Status Current and	as Action
Seed the link to awards for complete in these Completes Microsoftware		Creal -Choose a Plar DoD Performan Defense Civiliar National Guard	n Intelligence P			60		
								З

The performance plan will clearly document for each employee how the expected outcomes and results are linked to the organization's goals and objectives and how performance will be measured throughout the appraisal cycle.

From the MyPerformance Main Page, under Create New Plan, select the Choose a Plan Type from the drop-down arrow.

Select DoD Performance Management Appraisal Program and Go button.



You will see all the employees in your hierarchy. From People in Hierarchy screen, find the employee you want to create a performance plan on and select Create button.



A Supervisory Commitment Statement will be received when you create or update an employee's performance plan/appraisal to acknowledge your role as a supervisor. Select Acknowledge button.

Create Performance	Plan
Comp Elementer free	(Consolitant Spaces in Hour Tage) Spaces
a 'doct senses find * 's poster researd field * 'spread field (Set Special Face Special Spec	(anterna)
	5

Select Show Employee Details link for an overview of the employee's position and organization information. This link is available on every page within MyPerformance.

Cuesta Deufeure - D	
Create Performance P	ian
Com Informan Pau	Gaod and Jacks to Kain Page (Gaod and Jacks to Kain Page) (and Page)
Contrast large Dac, Ender Contrast large Dac, Ender Contrast Large Dac, Ender Contrast Large Dac, Edd.Adder, Markova (1984) Contrast Large Dac, Edd.Adder, Markova (1984) Contrast Large Dac, Edd.Adder, Markova (1984) Large Dac, Edd.Adder, Markova (1984) Large Dac, Edd.Adder, Markova (1984) Large Dac, Edd.Adder, Markova (1984) Edd.Adder, Markova (1984) Edd.Adder	
Srig Delah	
* Indicates required field	Build New Plan
<sup>™</sup> Appresol Type Annual Appraisal - DoD ∨	
*TTIP The Appraual People Start Date represents the start of the employee's performance evaluation period under this plan. Please makes and change this date, if necessary	
* Appressal Period Start Cete 02+Apr-2016	
* Apprecial Percel End End End	
Appresal Effective, Cate 05-tex=2027	
* Rating Official Name Rater, The	
* Higher Level Reviewer Name   Reviewer, Higher Level	
	7

Select the Hide Employee Details link to hide the employee's position and organization information.

Create Performance Plan				
Exam Francesco Anno	(Canolised given in their trage) Intel State			
A second the      A secon	Edd Say For			
	8			

The appraisal cycle for employees covered by the DoD Performance Management and Appraisal Program is April 1 through March 31 of each calendar year.

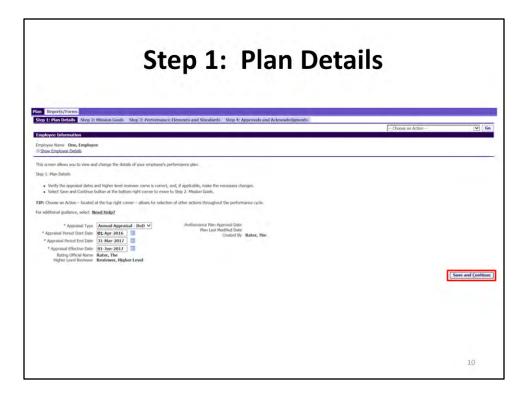
Review the plan Setup Details information and make any necessary changes to the default values.

Select Build New Plan button to go to Step1: Plan Details.

St	ep 1: Plan Deta	IIS
Plan Reports/Forms Step 1: Plan Details Step 2: Hission Goals Step 3: Performance	Elements and Standards Step 4: Approvals and Acknowledgments	
Employee Information		Chouse as Action 🕑 🖌 Go
Employee Name One, Employee		/
This screen allows you to view and change the details of your employee's p	erformance plan.	
Step 1: Plan Details		/
Verify the appraisal dates and higher level reviewer name is correct,     Select Save and Continue button at the bottom right corrier to move		
TIP: Choese an Action - located at the top right corner - allows for selects	in of other actions throughout the performance cycle:	
For additional guidance, select Need.Help2		
* Appresida Type: * Appresida T	Performance Pair Agence Otabe Ben Lat Madride Date Created by Rater, The Choose an Action	Swe and Cottine
	Change Rating Official or Higher Level Rev Transfer to Employee Track Progress Return to Main Page	iewer
		9

Choose an Action offers several options for the Rating Official to manage their employee's performance plan/appraisal: Change Rating Official and or Higher Level Reviewer, Transfer to Employee, Track Progress, and Return to Main Page.

The Choose an Action drop down is available for your use on every tab in MyPerformance.



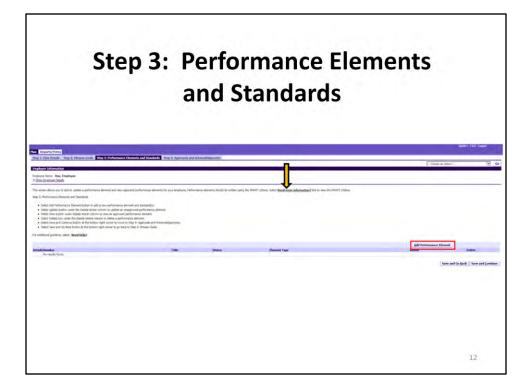
This is the final review of the Setup Details, make necessary changes and select Save and Continue button to move to Step 2: Mission Goals

Step 2: M	lission	Goals	
ngala, Tama Pila Joink (1977) passa John (1815 - Performan P Documental Quality). Also k Aprovak web Administrational			Volio 110 Lund
ng Manunius n turus. Dan, fandhere Mandena Dada			(*************************************
Care Yalaws Leadwolup, Professionikies, and Techniad Kaneledige (Benagh deduction in dely, integrity, ethics, hume, coursigs, and legelly,			
en dituel eur la ener vour ensistenis Conscent superizabiled witzer, mizzo zokenems, o pade which 6503 (s her performance elevens and Specieris. Naven Solle			
Nor your Concernent's organization al allows, manual allowerset, or guint directly or the fact has a single and pathol hims and the allowers, allow Saw and Camina to down and the lambar appli saware moments to they. In technological Bearraw and Declama, allowers and Camina to down and the down appli saware to pathol the lamba (the down, a			
sea poince, sent filed.0882			
Enter Mission Goals here (Limit to 1400 characters).			
uill inseri	Spell Clinik		
			Save and Go Back Save and Con
			11

In order to develop common awareness of and reinforce a high-performance culture, DoD core values will be discussed with employees at the beginning of the appraisal cycle and be annotated on all performance plans. Additionally, DoD components may include organizational values and mission statements or goals which apply to the employee's performance elements. This aids in developing a common awareness and to reinforcing the individual contribution to the overall success of both the DoD and organization's mission.

Enter mission goals in the text box (Limit to 1400 characters). Spell Check is available.

Select Save and Continue to go to Step 3: Performance Elements and Standards



The performance standards should be written in the SMART criteria - Specific, Measureable, Achievable, Relevant, and Timely. Select Need more information? link to better understand the SMART criteria.

To add a performance element, select Add Performance Element button.

Add Performance	Eler	nent	and St	andards
All Industries of Analysis (	•	_	jeen sa	More 160 basis
Enter Performance Element and Standard(s) here (Limit to 1000 characters).	*	(good Glock )		
				13

Enter a Performance Element Title

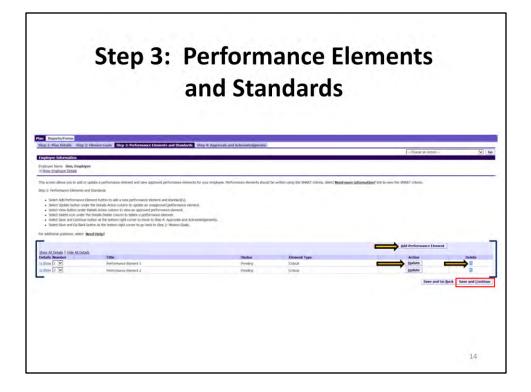
All performance elements are critical and must contain at least one element with a maximum of ten elements.

Performance elements describe the expectations related to the work being performed. All performance elements must be critical elements and clearly align with organizational goals.

Performance standards describe how requirements and expectations provided in the performance elements are to be evaluated. Performance standards must be provided for each performance element and must be written at the 'Fully Successful' level.

Select Save button to periodically save your work, Save and Add Another Performance Element is just that, Go Back to Performance Elements will not save your work.

When finished adding performance elements and standards, select Save and Go Back to Performance Elements buttons.



Returning to Step 3 Performance Elements and Standards, the new performance element information displays on the detail line. From this page you can add, update or delete a performance element.

Select Save and Continue to go to Step 4: Approvals and Acknowledgments.


## Step 4: Approvals and Acknowledgments

Kan Reports/Forms Step 1: Plan Defails Step 2: Mission Goals Ste	p 3: Performance Elements and Standards Step 4: Appre	wals and Acknowledgments		
Employee Information				Doose an Action
Employee Name One, Employee #Ston Employee Defails				
This screen provides information regarding the detailed	status of your employee's performance plan.			Seel.1922
Select 'Show' link to see approvial and acknowl     Select the Start' faultion to complete a dog-	edgments information for each illep.			
Show All Details   Hide All Details Details Tasks		Status	Action	
Details Tasks If 25m Skip 1: Rating Official - Request or Document H S 20m Skip 2: Higher Level Revener - Review	Gyla Forei gurren	Notion Not Started Not Started	Start Start	
· Star Step 3: Rating Official - Document Communication		Net Started	Stiep 2 must be committed	
a Soar Sep 4; Rating Official - Document Employee Ad	1	Act Stand	Sep ) must completed	Save and Go Back
I Sociale e fising office - Douving Employee Ad	Choose an Action Change Rating Official or Transfer to Employee Track Progress Return to Main Page		Go	Som and Go Back
I Souf Sep 4: Barry office - Douvint Employee Ad	Choose an Action Change Rating Official or Transfer to Employee Track Progress		Go	Some and Go Back
Lister of some once - Document Employee Ad	Choose an Action Change Rating Official or Transfer to Employee Track Progress		Go	Som and Gr Back
L 200/246 4 filling office - Dourinet Employee Ad	Choose an Action Change Rating Official or Transfer to Employee Track Progress		Go	Some and Go Back

After the performance plan has been created by the rating official, it may require edits and further input from the employee. The plan could be routed to the employee as an empty shell awaiting input, final document ready for review, or work in progress requiring edits.

After creating the employee's plan, the manager or supervisor (known as Rating Official) will transfer to the employee to review and provide input.

To transfer to the employee for their review, select Choose an Action, Transfer to Employee, and Go button.



At this point you have the option to transfer to the employee with or without e-mail notification. If you chose to enter comments in the Message to Employee area, your message is included in the e-mail.

			·							0	
		MyP	erfo	orm	ance	e N	/lai	in P	age		
Nyferformatics Hain Paper Provid	e Gamil Feedback									- March 14	and the Instantion
The Assessment Name and Assessment Name											
Kating Official Higher Lawel Reviewer				Mut	erformance Mair	Page					
		ing. The application is done of the and may lead to pr							and the second		second.
ten he Aut Age, an iar Inda, all to a set at author angleta part to and a Performance Rect State Common Part State Commo	the assessing the 'S To compare of Compare of Compare of Compare of	nas (umpide) Parachapmant in Ser alloca destituit alloca hopport fram the Adversariant se Variantee			untanta no este por dos t	a control, stime a	une, est tod to	meria.			
Flam/Approach in Progress	_										
	Samuel Your To									o Tron-	V 56
Nances Segurand (1979) Deployee Name Ora, Structure Ora, Structure	Character Trailing	Rating Official Name . Rate: The	Approval Year 2016	Appropriat ID	Plan Approval Dute		Plan Mahai ; Pendrg	Current Mature Plan in Program	Actue [vee.	<b>Y</b> 60	
Seed the life to word the Completed P * East Concerned Perceiversion	trs										
											17

Upon transferring the plan to the employee, you will be returned to the MyPerformance Main Page. A Confirmation message will appear at the top of the page.


Your employee's performance plan information and status is displayed in the Appraisal Details table on the MyPerformance Main Page.

			MyF	Perfo	orm	ance	e Ma	in F	Pag	е		
	yPerformance Hain Page	Provide Guest Feed	253			_				W	ine layed was Datase	
Balance in the second sec												
the probability of probability	ating Official Higher Laws I	animest.										
Brance The sector and provide the relationability provided independent on table relation (by 100 <sup>7</sup> ) in the relationability and independent on table relations (by 100 <sup>7</sup> ) in the relation (b) in the relation (b) is a set of the relation (b) is					МуР	Performance Main	Page				feed relat	
			arning The goals atom of design	and for sensitive unclasse	And personnel adver-	atten only. Do NOT other cit	alled coloresteet on the local	orn. Lines affectional relation	net of classified of	termation of a	100.002	
to use and the langebulk data. Bandha flar Yime Conjunct We landed of the latters of the space. Second and Andream Partial Conference on the latter and the		*	dation of law and may lead to pr	secution.								
						pretanet in an entire pair after \$	control, silve a play, and back for	to the state of a place				
				a located of the bottom of the	Jade.							
	· Send Channe & Part 7		ed an aption from the Action column									
And Managama Managama HIS ON (Polyman Mark Law and Series Parks) and Series Mark Law	<ul> <li>Select Reprinted Plan 1</li> </ul>	or • 50	ed the for further									
INDO-C (Include that have a lips in program and have a lips in the lips in t			to the West West West									
And the Contract Name of Contract Name o			10000									
And the last of a last of the									1.00			
And Served Serve	and the second second								Tas	and a rear time.	1	
Action Action Refrieve Reports/Forms Change R0 and/or HLR	mployue Name					Plan Approval (Inte				1	-	ч.
Net the lat the set to change of the change	a, Deplease	Del fabilitat	EUDY, THE	2019	101	1 million	Dob Henting	Man to Brogram	Lonin		• ]	
Retrieve Reports/Forms Change RO and/or HLR						Action						
Retrieve Reports/Forms (Change RO and/or HLR						View		G	0			
Reports/Forms Change RO and/or HLR						Datriaus						
Change RO and/or HLR							ms					
						Change RC	and/or HLR	1				
											18	

From the Action column, you will notice that you can only view your performance plan and no longer have ownership of it.

At this point in the performance plan process, there are limited actions you can perform under the Action column. Available actions are: View, Retrieve (plan), Reports/Forms, Change Rating Official and/or Higher Level Reviewer and Track Progress.


The rating official can retrieve a performance plan/appraisal at any time during the appraisal lifecycle from the employee or higher level reviewer.



After the employee finishes reviewing and entering comments, the employee will transfer to the rating official to start the approval process for the performance plan.

Action column now reflects Update and rating official has ownership of the performance plan.

Select Go button to open the performance plan.




To start the approval process, navigate to Plan/Step 4: Approvals and Acknowledgments. You can get there by using the navigation buttons or selecting Step 4: Approvals and Acknowledgments.

Select Start button for Step 1: Rating Official – Request or Document Higher Level Review

Contract to the tigher Level Reviewer      Contract to tigher Level Reviewer      Contract to the      Con	
Date, The Boting Official Biolework (sport Level Wessey to Higher Level Reviewer Higher Level Reviewer a message regarding an employee's Performance Plan. After writing the message, select the "Transfer to Higher Level Reviewer with E-mail Institution The Reviewer (Stranger Level Reviewer a message regarding an employee's Performance Plan. After writing the message, select the "Transfer to Higher Level Reviewer with E-mail Institution The Reviewer (Stranger Level Reviewer a message regarding an employee's Performance Plan. After writing the message, select the "Transfer to Higher Level Reviewer with E-mail Institution The Reviewer (Stranger Level Reviewer a message regarding an employee's Performance Plan. After writing the message, select the "Transfer to Higher Level Reviewer with E-mail Institution The Reviewer (Stranger Level Reviewer a message) Reviewer (Stranger Level Reviewer)	
Benciewn, Higher Level Benciewer  Inter Preise Store HCK from list of viakes, if regards  Torage Higher Level Reviewer  Higher Level Rev	
Darge Higher Level Reviewer Reviewer, Higher Level Reviewer a message regarding an employer's Performance Plan. After writing the message, select the "Transfer to Higher Level Reviewer with E-mail Institutions and the message regarding an employer's Performance Plan. After writing the message, select the "Transfer to Higher Level Reviewer with E-mail Institutions and the message regarding and employer's Performance Plan. After writing the message, select the "Transfer to Higher Level Reviewer with E-mail Institutions" Plane review the performance plan and take the experimente action under the Approvals and Address/Higher Level Reviewer, Higher Level Neverse with E-mail Institutions and Address/Higher Level Reviewer with E-mail Institutions and Address/Higher Level Reviewer with E-mail Institution and the the experimente action under the Approvals and Address/Higher Level Neverse, Higher Level Neverse with E-mail Institution and the the experimente action under the Approvals and Address/Higher Level Neverse, Higher Level Neverse with E-mail Institution and the the experiment of the Approvals and Address/Higher Level Neverse, Higher Level Neverse with E-mail Institution and the the experiment of the transfer to higher Level Neverse with E-mail Institution and the transfer to higher Level Neverse with E-mail Institution and the transfer to higher Level Neverse with E-mail Institution and the transfer to higher Level Neverse with E-mail Institution and the transfer to higher Level Neverse with E-mail Institution and the transfer to higher Level Neverse with E-mail Institution and the transfer to higher Level Neverse with E-mail Institution and the transfer to higher Level Neverse to provide and the transfer to higher Level Neverse to provide and the transfer to higher Level Neverse to provide and the transfer to higher Level Neverse to provide and the transfer to higher Level Neverse to provide and the transfer to higher Level Neverse to provide and the transfer to higher Level Neverse to provide and the transfer t	
Hersage to Higher Level Reviewer  This screen provides space for you to send a Higher Level Reviewer at message regarding an engloyer's Performance Plan. After writing the message, select the "Transfer to Higher Level Reviewer with E-mail hothcato Prove for this performance plan and take the appropriate action under the Approvals and ActiveVerdgments tab.  Spell Check  Notice: You are alroad to context. Reviewer, Higher Level by e-mail. Due to the unercrypted nature of this e-mail communication, please do not include any non-public information such as social security numbers or prove	
This screen provides space for you to send a Higher Level Reviewer a message regarding an employer's Performance Pan. After writing the message, select the "Transfer to Higher Level Reviewer with E-mail het/ficator is send the message. Before this performance plan and take the appropriate action under the Approachs and ActiveWedgements tab.	
Spell Check    Notice: You are about to contact Revesser, Higher Level by e-mail. Due to the unencrypted nature of this e-mail communication, please do not include any non-public information such as social security numbers or prival information in your e-mail.	ition' button
Nelse: You are about to control. Revenue, Higher Level by e-mail. Due to the unencrypted nature of this e-mail communication, please do not include any non-public information such as social security numbers or privi information in your e-mail.	
Netice: You are also at to contact Revenue, Higher Level by e-mail. Due to the unencrypted nature of this e-mail communication, please do not include any non-public information such as social security numbers or privi information in your e-mail.	
Netice: You are stood to control Revenue. Higher Level by e-mail. Due to the unexcepted nature of this e-mail communication, please do not include any non-public information such as social security numbers or privi information in your e-mail.	
information in your e-mail.	
Cancel Transfer to Higher Level Reviewer without E-mail Notification Transfer to Higher Level Reviewer with E-mail N	rivacy act
	l Notificatio
	21

There are two options under Step 1: Rating Official – Request or Document Higher Level Reviewer: Option A – Transfer to the Higher Level Reviewer. This option is used when the Higher Level Reviewer needs to approve the performance plan.



Option B – Document the higher level review has taken place by entering the following information. This option allows the rating official to certify the information in the performance plan accurately documents the higher level reviewer's approval.

For this scenario, the rating official completed Option B by entering Review Date and Method of Review from drop down and selecting Save button.

Rating Official will receive a Confirmation message and will have to select No or Yes button.



Since the rating official documented the higher level reviewer's approval, Step 1: Rating Official – Request or Document Higher Level Review and Step 2: Higher Level Reviewer – Review have been completed.

The rating official still has ownership of the employee's performance plan.

Performance plans must be clearly communicated to employees and acknowledged by employees.

Select Start button for Step 3: Rating Official – Document Communication to Employee. The rating official will document the Communication Date, Communication Method, and Other, if required. There are two choices the rating official select– Save and Transfer to Employee for Acknowledgment or Save and go to Step 4.

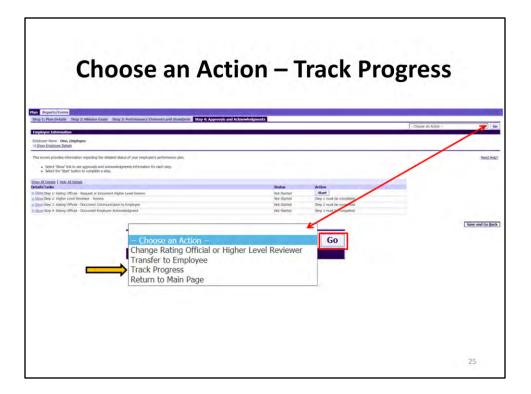
For this scenario, the rating official will select Save and go to Step 4 button.



Once the rating official documents communication to employee, the new tabs are available to complete in the appraisal lifecycle, i.e., Progress Reviews, Annual Appraisals, etc.

Select Start button for Step 4: Rating Official – Document Employee Acknowledgment.

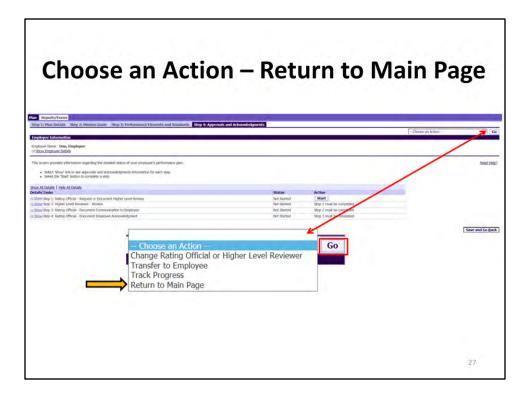
The rating official can document employee acknowledgment due to the employee not being able to sign, other (reason in Other Method), no system access, and employee declined. Rating official will document acknowledgment and date and select Save button.



To track progress of the performance plan/appraisal, select –Choose an Action– dropdown, Track Progress and Go button.

		gress		
			W/or RX W/o	e CE Milfordamones TAG Lug
				Co Barb
<ul> <li>Bineter The performance plan/approval 6280x and well-C Co Back batters &amp;</li> <li>A West Settloo is tecated at the top right correct if you would like to prior 1</li> </ul>	A top right content when freezed. Nack Progress-			
Plan	Date	User		
Communicated to Employee by Rating Official	29-Apr-2016	Rater, The	4	
Acknowledged by Employee			0	
Programs Review				
Employee Deput			8	
Reviewed by Higher Level Reviewer - 37 Recursed			<u> </u>	
			1 8	
			1 12	
Employee Input			D	
Rating Official - Assessment Higher Level Reviewer Agentived				
Kommaniated In Employee by Rating Official				
	Entropy of a participant of participant (status and sime) da latest batters     A first batter is used at the top of Const. If you would be to part to     Part     Data     Data	Dathol 01-44-2016. Reviewed by Higher Level Reviewer 20-44-2016 Agenoved 21-44-2016 Communication to Impleyee by Kating Official 23-64-2016 Action-Wedged by Employee Partners New Partners New	Events The performance processpond total and and to that have the hyperbolic terms when heated     A three bases in social of the top (PC const. 7 are read) that to per to the top (PC const. 7 are read) that to per top (PC const. 7 are read) to the top (PC const. 7 are rea	Events file gelf-trainers processprind total and and Cellator batter of the opty forwer when headed     And the share of the two right come. If we invalid the to prof host headed     And the share of the opty forwer. If we invalid the to prof host headed     Date     Date

Track Progress provides the date and user who performed the action and status of the performance plan/appraisal throughout the performance cycle. Select Go Back to return to the previous page – Step 4: Approvals and Acknowledgments or Print to print a copy of Track Progress.



To return to MyPerformance Main Page, select –Choose an Action– dropdown, Return to Main Page, and Go button.

Rating Official Higher Le	Provide Guest Fe	redback									
				MyPe	erformance Main	Page					
											Nept Help?
		rning: This application is des sified information is a violatio			i information only. Do NOT	enter climal	fied information	n in this system. Uni	othorized release of		
now the Main Page, you o	can creater update and we	ny employee Performance Plans; ch	ance the Ranno Official and	Sine Higher Level Reven	wer: view and prost part or an en-	new plant after 1	t is created case	a piec, and track the stat	ha of a size.		
		g the 'Show Completed Plans/Appra									
o creste a Performance i	Plan: To com	plete other actions described above	e								
Select 'Choose a Pi     Select 'Appraisal Pi     Select the 'Qu' but	an Typ/	Select an option from the Action coli Select the 'Gi/ Sutton	umi.								
important: To become fi	aniliar with the columns, s	select the 'Need Heip?' link.									
мань/Аррганана ин м	rogress										
	tag tase a plan in progres	at are lated below.							Creat	New Olive	
TIP Only Employees 1	Tell have a plan in progres								Creat	e New Plan	¥ 60
* TIP Only Employees th Row Me Al Appressio	flat have a plan in progres									e New Plan	<b>v</b> 60
TTP Only Employees 8 Row Ne: All Appression econdi Displayed 30 v mplayee Name	Text Texes a plan in progres	Rating Official Name	Appraisal Year	Appraisal ID	Plan Approval Date		Plan Status	Qurrent Status	Choose a film Type-		<b>2</b> 60
- TTP Only Employees IT Show Me [A3 Appresait Records Displayed [30] w mployee Name	flat have a plan in progres	ter ALL 💌	Apprahul Year 2017	Appraisal ID 53	Plan Approval Date 29402-2016		Plan Status Approved	Current Status Pan Approved	-choose a Plan Type-	New Place	8
*TIP Only Employees 11 2004 Ne [Al Approxim accords Degrayed ]10 × mployee Nume ter, Employee	Appraised in Progress Appraised in Current Owner Raber, The	Rating Official Name						And a second second second	Choose a film Type-		0
School Appendiate In Co TEP Only Employees II Show Me [Ad Appendiate Incode] Displayee Name Dec. Employee Sect. On Ink to search To Score, Completed Planty	That have a plan in progress Approach to Carrend Owner Rater, The In Completed Plans.	Rating Official Name						And a second second second	Choose a film Type-		8
THP Only Employees th Show Me [Al Approach] Incords Displayed [10] mployee Name Rec. Employee Here the link to search to	Nuk have a plan in progress Approval YM Current Owner Rater, The Completed Flams Approval	Rating Official Name	2017	53		000	Approved	Plan Approved	Choose a film Type-		

The Appraisal Details table shows that the Plan Approval Date is April 29, 2016, and the Current Status is Plan Approved. The rating official still has ownership of the employee's performance plan.